

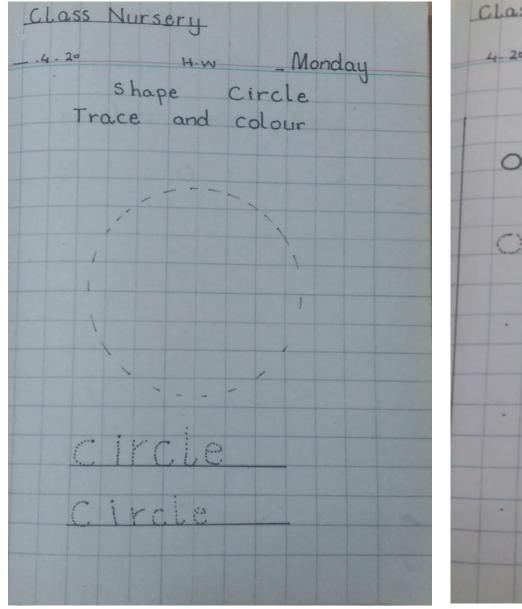
Saint Mary's Academy


Class Nursery Homework

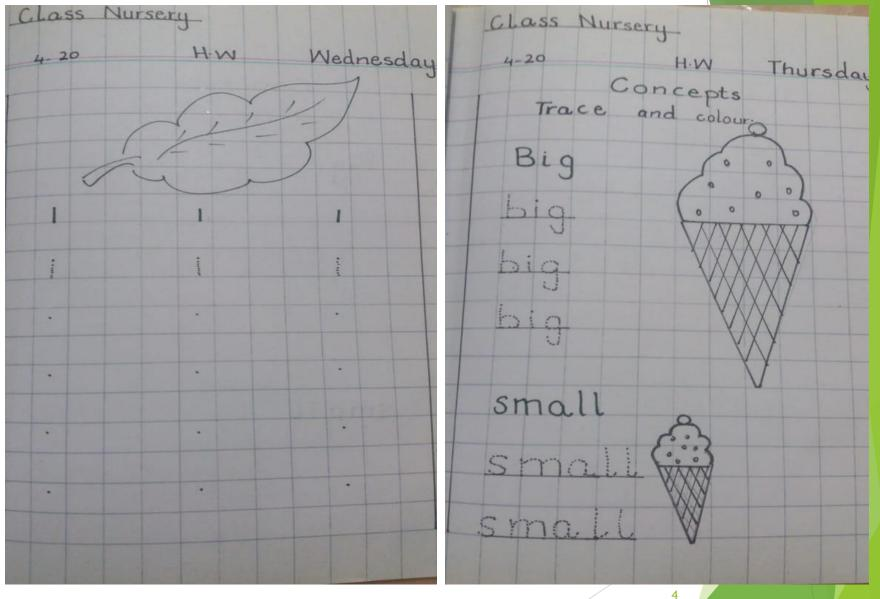
Note


Respected Parents Following is the sample of written work. Kindly, help your child in doing this work.


Use extra notebooks/extra register for this work. This homework will be checked by the teachers.

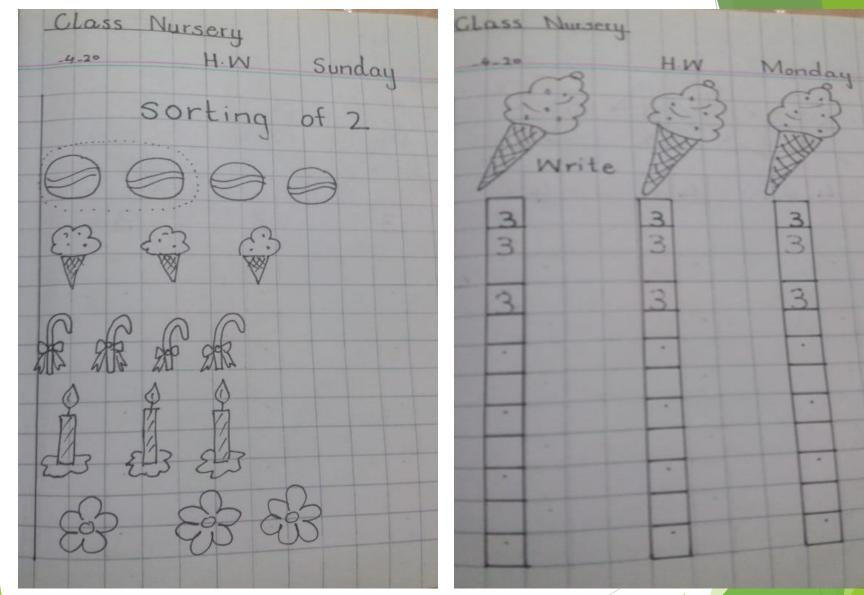













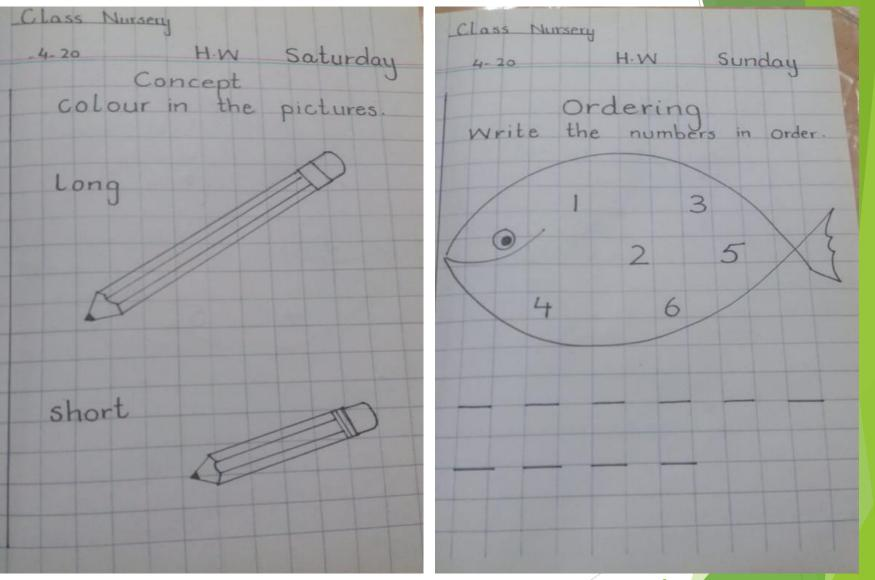






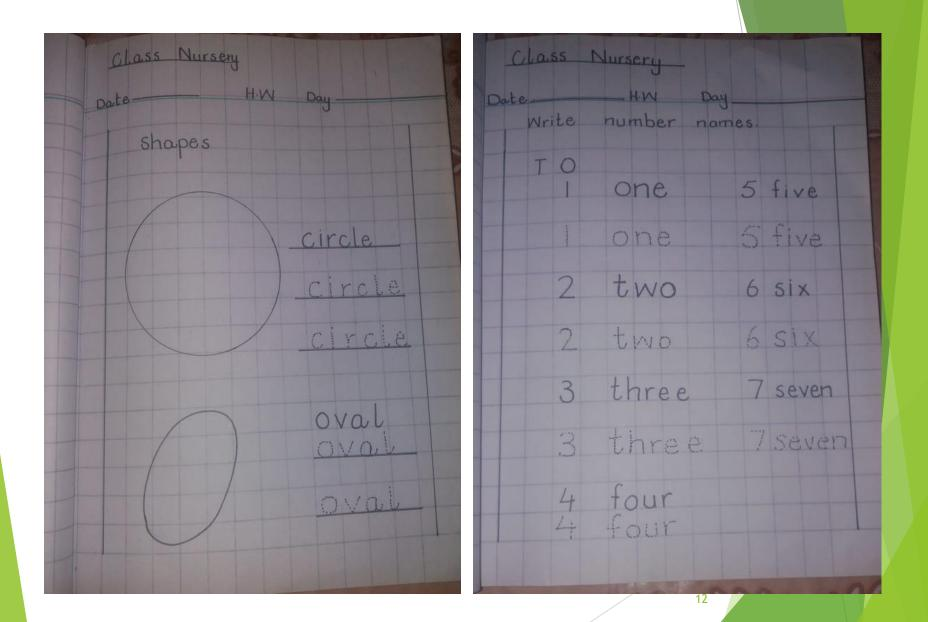





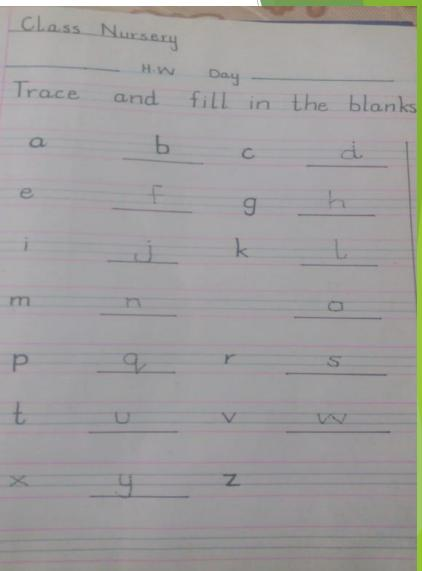


Class Nursery Chass Nursery Date H.W Day Date HW Day-Write and colour. Write and colour. BBBBBBB *** * * * * * * * * S SS X

Date	number na	Date HW Day Trace the numbers. (0-20)					
	noniber na	11165.	1-	Trace une			
TO	one	5 five	17	TO	ТО		
1	one	5 five		1 2	13		
2	two	6 six		3	1 4		
2	two	6 s1x		5	1 7		
3	three	7 seven		7			
3	three	7 seven		q 0	20		
4	four			Write	, trace once		










Class Nursery class Nursery H.W Day_ Trace and colour the pate H.W Day. pate. Trace the sky letters grass letters. MA hA Write sky letters on the upper three lines. b When the Ah Ah M 14

Class Nursery H.W Day-Trace root letters We write root letters on the lower thee lines.g 9 j 9, Y q, S

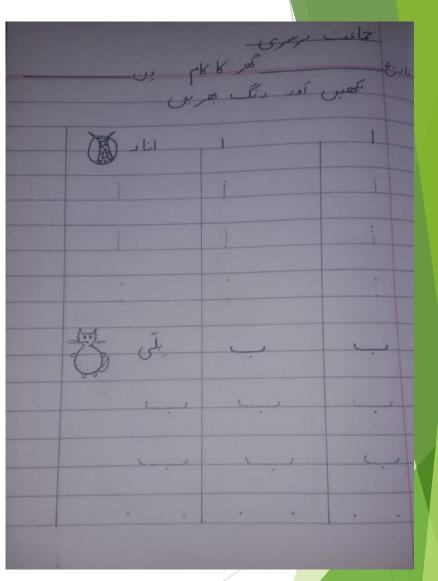
Class Nursery HW Day-Trace grass letters Write grass letters in the middle two lines. why why









512 -012 _ گھر کا کام بن ... مکمل حروف تیجی نقطوں پر تکھیں (... , b , d i i t i j 5 to je le LE 13 4 6 6 0 0 0 0 0 2 15 2 روزانہ تعلوں ہے تکھنے کی مشق کریں



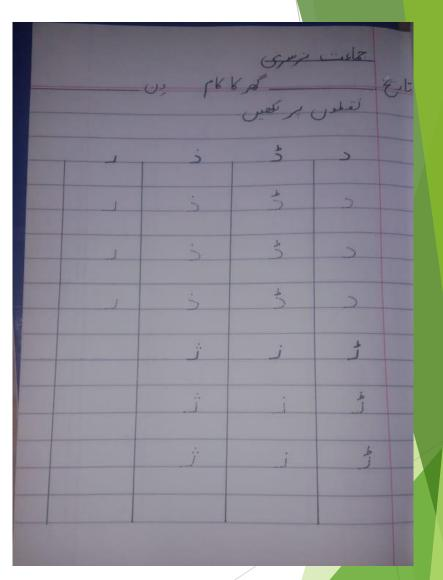


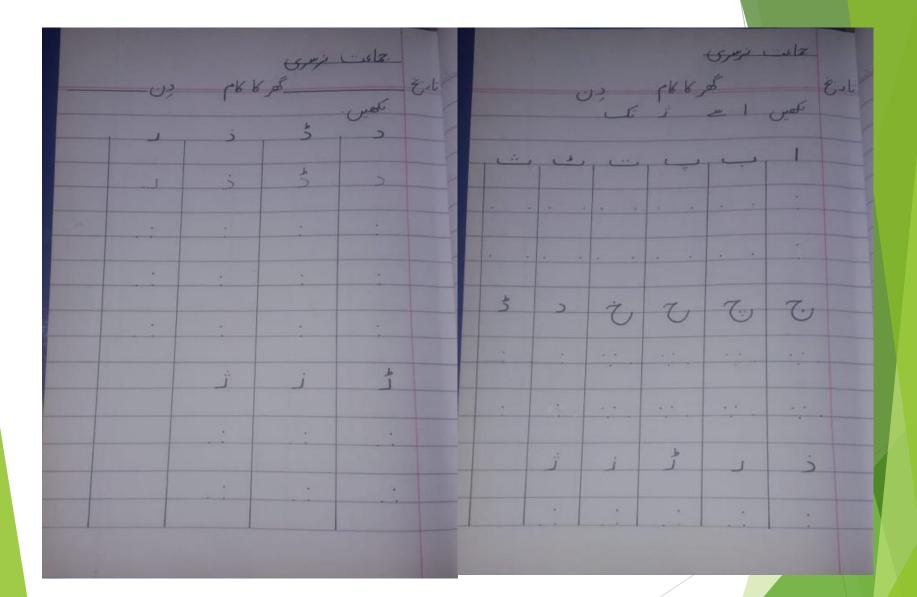
		ڊن -	٢١	5 K.	-0. \$		نامت میں	z. F	نارچ
		*				**	-	-	
*		-	1		12		L.,	-	
1.			•	10					
	4 4			*	-			4	
			•					(*	
				+					
					•	-		*	
		•	•	+		•			
			÷	4	14	•			

El 16 6 70 ر جاند 7:1 D.Jo فر کد نغن



Spip Call _گھرکا کام دِن -8-6 Und. 7, 7:1 ·, 0 7 T T · · 71 7





Spin ila نائ کے کھر کا کام جن نقادی پر تکھیں (pu L jû 610 610 the b Ь 4, 4, 15 4 (7 · 5 L <u>,</u> 1. 9

